

- Side Release Buckles
- Ladderlocs
- PBR (Push Button Release)
- Cord Locs
- 77 Cord Ends
- Snap Hooks & Connections
- 95 Tri-Glides & Rings
- 103 Cam Buckles
- Accessories
- Material Descriptions

# Side Release Buckles

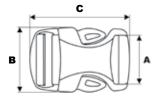


## Mach I SR Single

The Mach I Series is our next generation, fully-featured SR buckle family. Mach I's unique and subtle design features both contoured and dished details offering compatibility with a wide range of end product styles. Additional product attributes include both length and weight reduction compared with competitive product as well as our time-proven ITW Slick-Click™ locking mechanism and Mini-Hugger™ release tab. Full flex latch with polished arms provides smooth assembly and release, and the Anti-Pinch™ feature round out the feature set. The Mach I Side Release - the result of over 40 years of continuous buckle innovation from ITW Nexus.









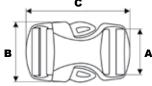


							Dimensions (mm)					
Description	Latch P/N	Body P/N	Material	Color	Α	В	С	D				
Mach I SR 16	307569 (408-1000)	307567 (408-0000)	Acetal	Black	15.8	23.5	44.2	10.2				
Mach I SR 20	307570 (408-1100)	307568 (408-0100)	Acetal	Black	20.6	27.6	46.2	9.7				
Mach I SR 25	<b>307575</b> (408-1200)	307574 (408-0200)	Acetal	Black	25.6	34.0	52.0	12.0				
Mach I SR 40	307578 (408-1300)	307577 (408-0300)	Acetal	Black	38.6	48.7	64.0	13.0				

### Mach I SR Dual

The Mach I Series is ITW Nexus' next generation, fully-featured SR buckle family. Mach I's unique and subtle design features both contoured and dished details offering compatibility with a wide range of end product styles. Additional product attributes include both length and weight reduction compared with competitive product as well as our time-proven ITW Slick-Click™ locking mechanism and Mini-Hugger™ release tab. Full flex latch with polished arms provides smooth assembly and release, and the Anti-Pinch™ feature rounds out the feature set. The Dual offers adjustment from both sides of the part. The Mach I Side Release - the result of over 40 years of continuous buckle innovation from ITW Nexus.









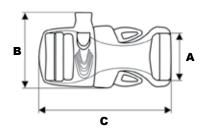
					Di	Dimensions (mm)			
Description	Latch P/N	Body P/N	Material	Color	Α	В	С	D	
Mach I SR 16	<b>307569</b> (408-1000)	<b>307572</b> (408-2000)	Acetal	Black	16.0	23.5	49.6	10.2	
Mach I SR 20	<b>307570</b> (408-1100)	<b>307573</b> (408-2100)	Acetal	Black	20.6	27.6	50.7	10.0	
Mach I SR 25	<b>307575</b> (408-1200)	<b>307576</b> (408-2200)	Acetal	Black	25.3	34.0	59.3	12.0	
Mach I SR 40	<b>307578</b> (408-1300)	<b>307579</b> (408-2300)	Acetal	Black	38.6	48.8	74.0	13.0	

#### Mach I Whistleloc

The whistle commonly used on backpack sternum straps features Mach styling, FullFlex<sup>TM</sup> latching, right handed application and a larger blow hole utilizing the Venturi effect.











						Dimensions (mm)			
Description	Latch P/N	Body P/N	Material	Color	A	В	С	D	
Mach I SR 16 Whistleloc	307587 (408-0500)	307567 (408-0000)	Acetal	Black, Orange, Grey	15.8	29.2	52.8	10.2	
Mach I SR 20 Whistleloc	307571 (408-1500)	307568 (408-0100)	Acetal	Black, Orange, Grey	20.6	32.9	57.2	9.7	

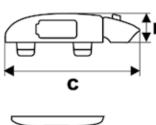
## **Mach I Surmount**

The Mach I SurMount is designed for use with the Mach I latch; the "slide and snap" assembly for back plate attachment accommodates 1.5mm material thickness.

В







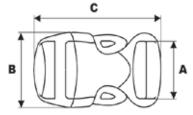


							ons (m	m)
Description	Latch P/N	Body - Back Plate P/N	Material	Color	A	В	С	D
Mach I SR 20 Surmount	307570 (408-1100)	<b>307583</b> (408-4100)	Acetal	Black	20.1	27.6	46.2	10.0

#### **Jet SR**

The Jet Side Release is a fully featured product including the patented ITW SlickClick™ mechanism, FullFlex™ Latch, Hugger™ Ladderloc tab and the Anti-Pinch™ feature.







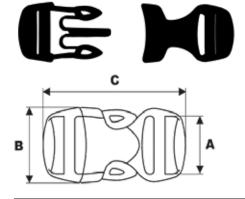


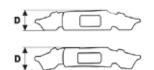


					Di	mensio	ons (m	m)
Description	Latch P/N	Body P/N	Material	Color	A	В	С	D
Jet SR 16	<b>304957</b> (716-1100)	<b>304920</b> (716-0000)	Acetal	Black	16.5	25.2	48.3	9.6
Jet SR 20	<b>305126</b> (720-1100)	305003 (720-0000)	Acetal	Black	20.3	27.6	50.5	9.6
Jet SR 25	<b>305264</b> (725-1100)	305224 (725-0000)	Acetal	Black	25.9	34.6	61.3	11.8
Jet SR 40	305312 (740-1100)	305287 (740-0000)	Acetal	Black	39.0	49.6	66.3	14.9
Jet SR 50	<b>305388</b> (750-1100)	305384 (750-0000)	Acetal	Black	51.5	62.7	73.8	16.3

### **Jet SR Dual**

The Jet Side Release is a fully featured product including the patented ITW SlickClick™ mechanism, FullFlex™ Latch, Hugger™ Ladderloc tab and the Anti-Pinch™ feature. The Dual offers adjustment from both sides of the part.









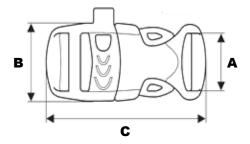
					Di	Dimensions (mm)			
Description	Latch P/N	Body P/N	Material	Color	A	В	С	D	
Jet SR 16 Dual	<b>304957</b> (716-1100)	<b>304952</b> (716-0100)	Acetal	Black	16.8	25.0	56.3	9.6	
Jet SR 20 Dual	<b>305126</b> (720-1100)	305083 (720-0100)	Acetal	Black	20.3	27.6	59.7	9.6	
Jet SR 25 Dual	<b>305264</b> (725-1100)	<b>305238</b> (725-0100)	Acetal	Black	25.9	34.6	69.0	11.8	
Jet SR 40 Dual	305312 (740-1100)	<b>305292</b> (740-0100)	Acetal	Black	39.0	49.6	75.9	14.9	
Jet SR 50 Dual	305388 (750-1100)	<b>305385</b> (750-0100)	Acetal	Black	51.5	62.7	82.7	16.3	

#### **Jet SR Whistleloc**

The whistle commonly used on backpack sternum straps features Jet styling, FullFlex™ latching, right-handed application and a larger blow hole utilizing the Venturi effect.











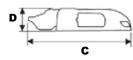
		Dir	Dimensions (mm)				
Description	Latch P/N	Material	Color	Α	В	С	D
Jet SR 16 Whistleloc	<b>304968</b> (716-1500)	Acetal	Black, Orange, Grey	16.7	25.2	59.5	9.4
Jet SR 20 Whistleloc	<b>305148</b> (720-1500)	Acetal	Black, Orange, Grey	20.2	27.0	62.0	9.5

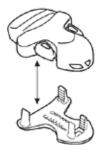
#### **Jet SR SurMount**

The Jet SurMount is designed for use with 20 and 25mm Jet SR latches; the ratchet assembly for backplate attachment accommodates a variety of material thickness: up to 2.3mm thickness for the 20mm size and up to 2.8mm thickness for the 25mm size.











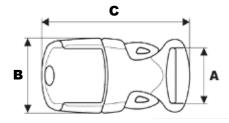


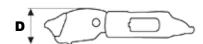
	Dimensions (m							m)
Description	Latch P/N	Body Back Plate P/N	Material	Color	A	В	С	D
Jet SR 20 SurMount	<b>305126</b> (720-1100)	<b>305105</b> (720-0300)	Acetal	Black	20.3	36.3	51.0	9.8
Jet SR 25 SurMount	<b>305264</b> (725-1100)	<b>305257</b> (725-0300)	Acetal	Black	25.9	43.9	62.0	11.5

#### Jet SR LatchCam

The Jet LatchCam has an added locking cam door for small radii with a locking feature to resist slippage. The LatchCam is laced as an SR Latch; upon lacing, the cam door is positioned down over the webbing for added security.







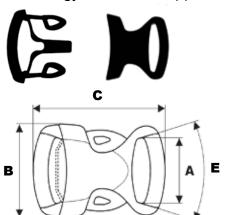




					Dimensions (mm)			
Description	Latch P/N	Body P/N	Material	Color	Α	В	С	D
Jet SR 20 LatchCam	<b>305221</b> (720-1700)	305003 (720-0000)	Acetal	Black	20.4	27.7	59.3	12.6
Jet SR 25 LatchCam	305282 (725-1700)	<b>305224</b> (725-0000)	Acetal	Black	25.9	34.6	70.0	14.5

#### **Jet SR Winch**

With the use of a single bar Jet Ladderloc the Winch allows backpack users to utilize ergonomically friendly "Pull Forward" technology on waistbelt applications.









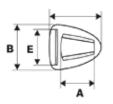
					Dimensions (mm)				
Description	Latch P/N	Body P/N	Material	Color	A	В	С	D	E
Jet SR 20 Winch	<b>306731</b> (721-1000)	<b>306728</b> (721-0000)	Acetal	Black	21.1	28.8	46.8	10.5	30°
Jet SR 25 Winch	306746 (726-1000) (includes dotted line in diagram)	<b>306734</b> (726-0000)	Acetal	Black	25.8	36.5	55.8	13.8	30°
Jet SR 40 Winch	<b>305357</b> (741-1000)	305331 (741-0000)	Acetal	Black	38.6	52.1	62.9	14.1	40°

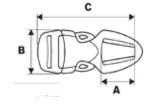
#### Jet SR T-Loc/T-Glide Standard

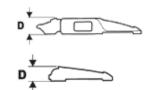
The Jet SR T-Loc and T-Glide have been developed as a material and labor-saving sternum strap fastener to eliminate costly multiple step body side construction assembly. Designed to be used in conjunction with either our Jet 20mm Latch or Jet 20mm Whistleloc and available in an overlace (20x20) non-removable configuration.









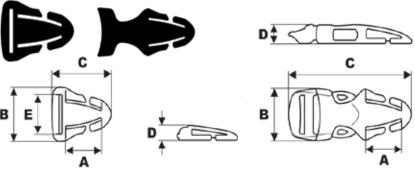




		Dimensions (mm)							
Description	Latch P/N	Body P/N	Material	Color	Α	В	С	D	E
Jet SR T-Loc 20x20 Standard	<b>305148</b> (720-1500)	305096 (720-0200)	Acetal	Black	20.5	27.8	65.0	10.2	
Jet T-Glide 20x20 Standard		304899 (646-2020)	Acetal	Black	20.4	28.5	35.5	7.5	20.5

#### Jet SR T-Loc/T-Glide Removable

The Jet SR T-Loc and T-Glide have been developed as a material and labor-saving sternum strap fastener to eliminate costly multiple step body side construction assembly. Designed to be used in conjunction with either our Jet 20mm Latch or Jet 20mm Whistleloc and available in an underlace (20x20 and 20x25) removable configuration.





	Dimensions (mm)								
Description	Latch P/N	Body P/N	Material	Color	A	В	С	D	E
Jet SR T-Loc 20x20 Removable	<b>305126</b> (720-1100)	305114 (720-0400)	Acetal	Black	20.5	27.6	70.5	9.5	
Jet SR T-Loc 20x25 Removable	<b>305126</b> (720-1100)	305122 (720-0500)	Acetal	Black	25.8	27.6	76.8	9.5	
Jet T-Glide 20x20 Removable		304909 (647-2020)	Acetal	Black	20.5	28.4	33.9	7.8	20.5

Acetal

Black

25.8

28.7

40.2

8.0

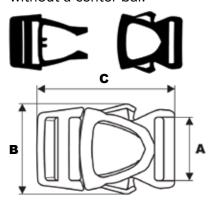
304916

(647-2025)

20.5

## **Omega SR**

The Omega is the next generation light-weight buckle from ITW Nexus featuring open architecture that provides a unique two color hit with different color latch and body, outboard triggers and no cavities for debris entrapment. Forward locking mechanism provides easy release and excellent funneling and alignment without a center bar.







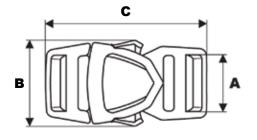
							Dimensions (mm)						
Description	Latch P/N	Body P/N	Material	Color	A	В	С	D					
Omega SR 10	<b>304003</b> (407-1400)	303993 (407-0400)	Acetal	Black	10.5	23.0	34.0	7.9					
Omega SR 16	<b>303995</b> (407-1000)	303986 (407-0000)	Acetal	Black	15.85	25.3	40.85	8.9					
Omega SR 20	<b>304001</b> (407-1100)	<b>303991</b> (407-0100)	Acetal	Black	20.2	29.4	45.1	9.25					

# **Omega SR Dual**

The Omega is the next generation lightweight buckle from ITW Nexus featuring open architecture that provides a unique two color hit with different color latch and body, outboard triggers and no cavities for debris entrapment. Forward locking mechanism provides easy release and excellent funneling and alignment without a center bar.









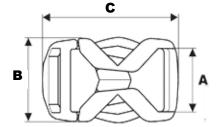


							Dimensions (mm)						
Description	Latch P/N	Body P/N	Material	Color	Α	В	С	D					
Omega SR 16	<b>303995</b> (407-1000)	<b>304004</b> (407-2000)	Acetal	Black	16.0	25.3	46.2	8.9					
Omega SR 20	<b>304001</b> (407-1100)	<b>307584</b> (407-2100)	Acetal	Black	20.4	29.4	51.85	9.25					

## **Onyx SR**

The Onyx Series combines an asymmetric, faceted design with a unique exposed center bar for integrated color combinations. Optimized strength to weight ratio creates a lightweight and minimal design featuring easy release with FullFlex™ Latching.







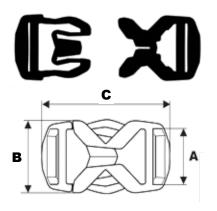




						Dimensions (mm)				
Description	Latch P/N	Body P/N	Material	Color	A	В	С	D		
Onyx SR 16	<b>303854</b> (406-1000)	303780 (406-0000)	Acetal	Black	16.6	22.9	42.3	10.0		
Onyx SR 20	303871 (406-1100)	303804 (406-0100)	Acetal	Black	20.2	26.9	46.4	10.0		
Onyx SR 25	303887 (406-1200)	303825 (406-0200)	Acetal	Black	25.8	34.5	52.7	11.4		
Onyx SR 40	303905 (406-1300)	303843 (406-0300)	Acetal	Black	38.9	48.4	61.5	12.7		

# **Onyx SR Dual**

The Onyx Series combines an asymmetric, faceted design with a unique exposed center bar for integrated color combinations. Optimized strength to weight ratio creates a lightweight and minimal design featuring easy release with FullFlex™ Latching. The Dual offers adjustment from both sides of the part.





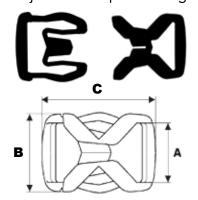




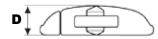
					Dimensions (mm)				
Description	Latch P/N	Body P/N	Material	Color	Α	В	С	D	
Onyx SR 16 Dual	<b>303854</b> (406-1000)	303923 (406-2000)	Acetal	Black	16.9	22.9	47.0	10.0	
Onyx SR 20 Dual	<b>303871</b> (406-1100)	303925 (406-2100)	Acetal	Black	20.3	26.9	50.8	10.0	
Onyx SR 25 Dual	303887 (406-1200)	303929 (406-2200)	Acetal	Black	26.0	34.5	58.2	11.4	
Onyx SR 40 Dual	<b>303905</b> (406-1300)	303936 (406-2300)	Acetal	Black	38.9	48.4	68.8	12.7	

## **Onyx SR Loop**

The Onyx Series combines an asymmetric, faceted design with a unique exposed center bar for integrated color combinations. Optimized strength to weight ratio creates a lightweight and minimal design while featuring easy release with FullFlex<sup>TM</sup> Latching. The Loop allows for either fixed web ends for no adjustment or pass-through for free floating pulley action.









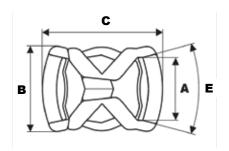
					Dimensions (mm)				
Description	Latch P/N	Body P/N	Material	Color	A	В	С	D	
Onyx SR 16 Loop	<b>303799</b> (406-0010)	303780 (406-0000)	Acetal	Black	16.6	22.9	37.9	10.0	
Onyx SR 20 Loop	<b>303818</b> (406-0110)	303804 (406-0100)	Acetal	Black	20.2	26.9	41.4	10.0	
Onyx SR 25 Loop	303840 (406-0210)	303825 (406-0200)	Acetal	Black	25.8	34.5	47.2	11.4	
Onyx SR 40 Loop	303850 (406-0310)	303843 (406-0300)	Acetal	Black	38.9	48.4	55.9	12.7	

## **Onyx SR Winch**

The Onyx Series combines an asymmetric, faceted design with a unique exposed center bar for integrated color combinations. Its optimized strength to weight ratio creates a lightweight and minimal design while featuring easy release with FullFlex<sup>TM</sup> Latching. With the use of any 25mm single bar Ladderloc the Winch allows backpack users to utilize ergonomically friendly "Pull Forward" technology on waistbelt applications.













Components ordered separately

						Dimer	sions	(mm)	
Description	Latch P/N	Body P/N	Material	Color	A	В	С	D	E
Onyx SR 25 Winch	303980 (406-7200)	303976 (406-6200)	Acetal	Black	25.8	35.6	53.7	11.6	25°

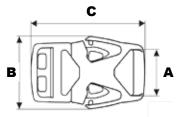
21

## **Cyberian LT SR**

The Cyberian LT buckles from ITW Nexus offer 10% less material while keeping comparable strength with the iconic Cyberian II buckle. Both the outboard triggers for enhanced use in wintry conditions and the lifter tab of the Cyberian LT have been redesigned to offer a lightweight streamlined aesthetic while maintaining the benefits of a "snowplow" debris clearing tip and Anti-Pinch<sup>TM</sup> feature.











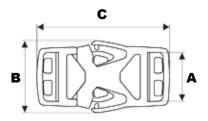
					Dimensions (mm)				
Description	Latch P/N	Body P/N	Material	Color	A	В	С	D	
Cyberian LT SR 16	<b>304798</b> (602-1000)	304784 (602-0000)	Acetal	Black	15.1	27.8	52.3	12.5	
Cyberian LT SR 20	<b>304801</b> (602-1100)	304787 (602-0100)	Acetal	Black	20.1	31.1	55.6	12.8	
Cyberian LT SR 25	<b>304809</b> (602-1200)	304796 (602-0200)	Acetal	Black	25.9	39.4	66.9	14.6	

## **Cyberian LT SR Dual**

The Cyberian LT buckles from ITW Nexus offer 10% less material while keeping comparable strength with the iconic Cyberian II buckle. Both the outboard triggers for enhanced use in wintry conditions and the lifter tab of the Cyberian LT have been redesigned to offer a lightweight streamlined aesthetic while maintaining the benefits of a "snowplow" debris clearing tip and Anti-Pinch™ feature. The Dual offers adjustment from both sides of the part.









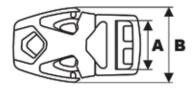


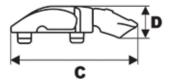
							Dimensions (mm)					
Description	Latch P/N	Body P/N	Material	Color	A	В	С	D				
Cyberian LT SR 20 Dual	304801 (602-1100)	304810 (602-2100)	Acetal	Black	20.8	31.1	65.3	12.9				

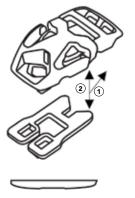
# **Cyberian LT SurMount**

The Cyberian LT SurMount is designed for use with the Cyberian LT latch; the "slide and snap" assembly for backplate attachment accommodates 1.5mm material thickness.

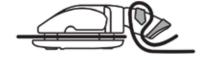












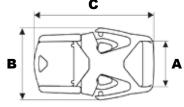
							ons (m	m)
Description	Latch P/N	Body - Back Plate P/N	Material	Color	A	В	С	D
Cyberian LT SurMount	<b>304801</b> (602-1100)	<b>304817</b> (602-3100)	Acetal	Black	20.8	32.0	56.1	12.8

## Cyberian LT SR LatchCam

The Cyberian LT buckles from ITW Nexus offer 10% less material while keeping comparable strength with the iconic Cyberian II buckle. The Cyberian LT LatchCam has an added locking cam door for small radii with a locking feature to resist slippage. The lifter tab of the Cyberian LT LatchCam has been redesigned to offer a lightweight streamlined aesthetic while maintaining the benefits of a "snowplow" debris clearing tip and Anti-Pinch<sup>TM</sup> feature. The LatchCam is laced as an SR latch; upon lacing, the cam door is positioned down over the webbing for added security.











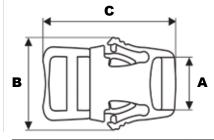
					Di	Dimensions (mn		
Description	Latch P/N	Body P/N	Material	Color	A	В	С	D
Cyberian LT SR 20 LatchCam	<b>304822</b> (602-5100)	304787 (602-0100)	Acetal	Black	20.1	31.1	58.9	12.8
Cyberian LT SR 25 LatchCam	304830 (602-5200)	304796 (602-0200)	Acetal	Black	25.7	39.2	73.9	15.4

# **Cyberian II SR**

The outboard "triggers" on the Cyberian II Side Release buckle enable glove use of the buckle during cold weather activities. The "Snow Plow" debris clearing tip, Anti-Pinch™ and Ladderloc lifter tabs enhance buckle performance.









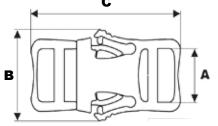


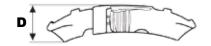
					Di	Dimensions (mm)			
Description	Latch P/N	Body P/N	Material	Color	Α	В	С	D	
Cyberian II SR 16	<b>306663</b> (601-1000)	<b>306660</b> (601-0000)	Acetal	Black	16.5	30.3	53.0	12.5	
Cyberian II SR 20	<b>304735</b> (601-1100)	<b>304691</b> (601-0100)	Acetal	Black	20.4	34.2	53.2	13.2	
Cyberian II SR 25	304748 (601-1200)	304721 (601-0200)	Acetal	Black	25.9	43.0	67.0	14.0	

# **Cyberian II SR Dual**

The outboard "triggers" on the Cyberian II Side Release buckle enable glove use of the buckle during cold weather activities. The "Snow Plow" debris clearing tip, Anti-Pinch $^{\text{TM}}$  and Ladderloc lifter tabs enhance buckle performance. The Dual offers adjustment from both sides of the part.







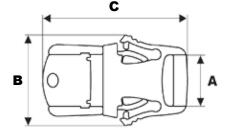


					Di	mensio	ons (m	m)
Description	Latch P/N	Body P/N	Material	Color	Α	В	С	D
Cyberian II SR 20 Dual	<b>304735</b> (601-1100)	<b>304755</b> (601-2100)	Acetal	Black	20.3	33.6	61.0	13.5
Cyberian II SR 25 Dual	<b>304748</b> (601-1200)	<b>304763</b> (601-2200)	Acetal	Black	25.4	42.4	75.6	14.8

## Cyberian II SR LatchCam

The Cyberian II LatchCam has an added locking cam door for small radii with a locking feature to resist slippage. The LatchCam is laced as an SR Latch; upon lacing, the cam door is positioned down over the webbing for added security.







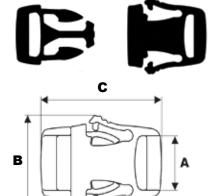




					Di	mensio	ons (m	m)
Description Latch P/N Body P		Body P/N	Material	Color	A	В	С	D
Cyberian II SR 20 LatchCam	<b>304769</b> (601-5100)	<b>304691</b> (601-0100)	Acetal	Black	20.2	34.2	60.1	13.5

## **Cyberian II SR Loop**

The outboard "triggers" on the Cyberian II Side Release buckle enable glove use of the buckle during cold weather activities. The "Snow Plow" debris clearing tip and Anti-Pinch™ enhance buckle performance. The Loop allows for either fixed web ends for no adjustment or pass-through for free floating pulley action.





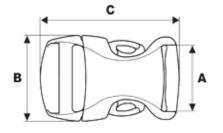


					Di	Dimensions (mm)			
Description	Latch P/N	Body P/N	Material	Color	A	В	С	D	
Cyberian II SR 20 Loop	<b>304712</b> (601-0110)	<b>304691</b> (601-0100)	Acetal	Black	20.3	34.2	48.2	12.3	
Cyberian II SR 25 Loop	<b>304729</b> (601-0210)	304721 (601-0200)	Acetal	Black	25.8	43.2	57.0	12.9	

#### **Nx Lite SR**

The Nx Lite series combines style, function and engineering for optimum cost/performance in value applications.











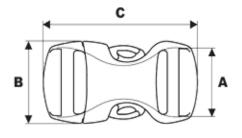
					Dimensions (mm)			
Description	Latch P/N	Body P/N	Material	Color	Α	В	С	D
Nx Lite SR 20	303470 (400-1100)	303449 (400-0100)	Acetal	Black	20.5	26.8	46.7	9.3
Nx Lite SR 25	303476 (400-1200)	303454 (400-0200)	Acetal	Black	25.6	33.5	58.5	10.5
Nx Lite SR 40	303492 (400-1300)	<b>306155</b> (400-0300)	Acetal	Black	38.4	47.4	65.0	11.9

#### **Nx Lite SR Dual**

The Nx Lite series combines style, function and engineering for optimum cost/performance in value applications. The Dual offers adjustment from both sides of the part.










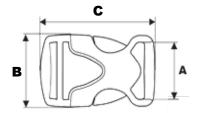


					Di	Dimensions (mm)			
Description	Latch P/N	Body P/N	Material	Color	A	В	С	D	
Nx Lite SR 20 Dual	303470 (400-1100)	306273 (400-2100)	Acetal	Black	20.4	26.8	53.9	9.1	
Nx Lite SR 25 Dual	303476 (400-1200)	306281 (400-2200)	Acetal	Black	25.6	33.5	67.6	10.2	
Nx Lite SR 40 Dual	303492 (400-1300)	303493 (400-2300)	Acetal	Black	38.5	47.3	75.5	12.2	

## **Apex SR**

The Apex SR is an ultra lightweight buckle with a high strength to weight ratio. V-shaped open architecture provides directional styling and large finger wells allow easy access and low release force.







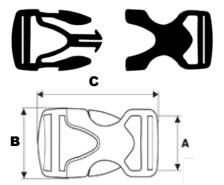




					Dimensions (mm)			
Description	Latch P/N	Body P/N	Material	Color	Α	В	С	D
Apex SR 16	303538 (403-1000)	303505 (403-0000)	Acetal	Black	16.8	23.9	43.9	8.0
Apex SR 20	303543 (403-1100)	303512 (403-0100)	Acetal	Black	20.5	25.6	45.5	8.0
Apex SR 25	303557 (403-1200)	303527 (403-0200)	Acetal	Black	26.0	33.2	56.3	9.2
Apex SR 40	303569 (403-1300)	303532 (403-0300)	Acetal	Black	39.0	47.2	62.6	10.9

# **Apex SR Dual**

The Apex SR is an ultra lightweight buckle with a high strength to weight ratio. V-shaped open architecture provides directional styling and large finger wells allow easy access and low release force. The Dual offers adjustment from both sides of the part.









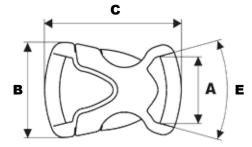
					Dimensions (mm)			
Description	Latch P/N	Body P/N	Material	Color	Α	В	С	D
Apex SR 16 Dual	303538 (403-1000)	303590 (403-2000)	Acetal	Black	16.8	23.8	48.3	8.1
Apex SR 20 Dual	303543 (403-1100)	303592 (403-2100)	Acetal	Black	20.7	25.6	50.4	8.1
Apex SR 25 Dual	303557 (403-1200)	303602 (403-2200)	Acetal	Black	26.0	33.2	62.2	9.2
Apex SR 40 Dual	303569 (403-1300)	303612 (403-2300)	Acetal	Black	39.3	46.4	66.8	10.7

# **Apex SR Winch**

With the use of a single bar Jet Ladderloc the Winch allows backpack users to utilize ergonomically friendly "Pull Forward" technology on waistbelt applications.







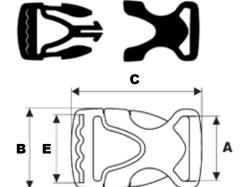


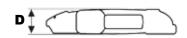


						Dimer	nsions	(mm)	
Description	A	В	С	D	Е				
Apex SR 25 Winch	303628 (403-7200)	303624 (403-6200)	Acetal	Black	26.2	37.0	57.7	9.5	26°

# **Apex SR Waveloc Latch**

The Apex Waveloc latch is the solution to thin webbing requirements. Our lightweight design and patented technology produces a treacherous path to hold web in place when not under tension. The Waveloc Latch can be mated with standard Apex SR Body components.





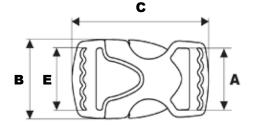


						Dime	nsions	(mm)	
Description	Latch P/N	Body P/N	Material	Color	Α	В	С	D	E
Apex SR 16 Waveloc	303534 (403-0900)	303505 (403-0000)	Acetal	Black	16.7	24.0	44.1	8.2	16.7
Apex SR 20 Waveloc	303581 (403-1900)	303512 (403-0100)	Acetal	Black	20.6	25.8	45.6	8.2	20.8
Apex SR 25 Waveloc	303567 (403-1290)	303527 (403-0200)	Acetal	Black	26.0	33.2	56.3	9.2	25.9

## **Apex SR Waveloc Dual**

The Apex Waveloc is the solution to thin webbing requirements. Our lightweight design and patented technology produces a treacherous path to hold web in place when not under tension. The Dual offers adjustment from both sides of the part.









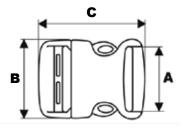


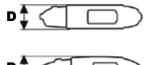
						Dime	nsions	(mm)	
Description	Latch P/N	Body P/N	Material	Color	Α	В	С	D	E
Apex SR 20 Waveloc Dual	303581 (403-1900)	<b>303598</b> (403-2190)	Acetal	Black	20.8	25.8	50.8	8.2	20.8
Apex SR 25 Waveloc Dual	303567 (403-1290)	303610 (403-2290)	Acetal	Black	26.0	33.2	62.2	9.2	25.9

## **World SR**

The World Side Release buckle features a center support rib for crush resistance, a reduction in overall length and a symmetrical top and bottom for problem-free orientation.











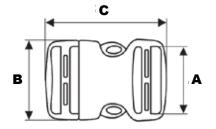
					Dimensions (mm)				
Description	Latch P/N	Body P/N	Material	Color	A	В	С	D	
World SR 20	<b>304286</b> (520-1100)	304221 (520-0000)	Acetal	Black	20.4	26.0	47.8	9.5	
World SR 25	<b>304456</b> (525-1100)	304359 (525-0000)	Acetal	Black	26.0	33.0	55.0	12.0	
World SR 40	<b>304623</b> (540-1100)	304545 (540-0000)	Acetal	Black	39.5	46.5	68.7	14.5	
World SR 50	306602 (550-1100)	306580 (550-0000)	Acetal	Black	51.3	58.5	77.5	18.0	

www.itwnexus.com

### **World SR Dual**

The World Side Release buckle features a center support rib for crush resistance and reduction in overall length. The Dual offers adjustment from both sides of the part.











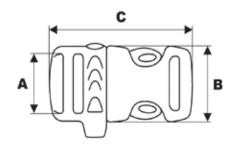
							ons (m	m)
Description	Latch P/N	Body P/N	Material	Color	Α	В	С	D
World SR 20 Dual	<b>304286</b> (520-1100)	306511 (520-0100)	Acetal	Black	20.4	26.0	52.0	9.6
World SR 25 Dual	<b>304456</b> (525-1100)	306551 (525-0100)	Acetal	Black	26.0	33.0	60.0	12.0
World SR 40 Dual	304623 (540-1100)	304592 (540-0100)	Acetal	Black	39.5	46.5	76.5	14.5
World SR 50 Dual	306602 (550-1100)	306586 (550-0100)	Acetal	Black	51.3	58.5	84.0	18.0


www.itwnexus.com

### **World SR Whistleloc**

The first whistle to be incorporated into a Side Release buckle, the World SR Whistleloc provides both a rescue and safety/security function.





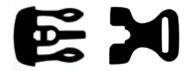




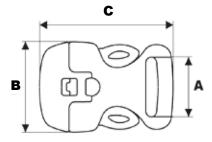
					Di	mensio	ons (mi	m)
Description	Latch P/N	Body P/N	Material	Color	Α	В	С	D
World SR 20 Whistleloc	304314 (520-1500)	304221 (520-0000)	Acetal	Orange, Black, Grey	20.0	26.0	26.7	9.6

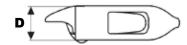
### World SR LineLoc 3

The World SR LineLoc 3 allows use of 2.5-3mm cord with a Side Release buckle.







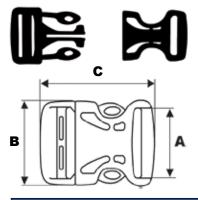


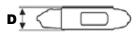


					Dimensions (mm			
Description	Latch P/N	Body P/N	Material	Color	Α	В	С	D
World SR LineLoc 3	<b>306506</b> (503-1100)	306501 (503-0000)	Acetal	Black	14.6	22.9	35.9	8.9

## Airloc SR

The functional equivalent of the World Side Release Buckle with removal of non-essential surface material to provide a lighter appearance. The Airloc SR Body mates with the World Side Release Latch. The Airloc Side Release buckle features a center support rib for crush resistance, a reduction in overall length and a symmetrical top and bottom for problem-free orientation.











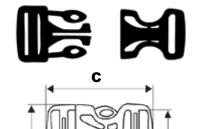
						mensio	ons (m	m)
Description	Latch P/N	Body P/N	Material	Color	Α	В	С	D
Airloc SR 20	<b>304286</b> (520-1100)	304339 (520-2000)	Acetal	Black	20.4	26.0	47.8	9.5
Airloc SR 25	<b>304456</b> (525-1100)	<b>304525</b> (525-2000)	Acetal	Black	26.0	33.0	55.0	12.0
Airloc SR 40	<b>304623</b> (540-1100)	306569 (540-2000)	Acetal	Black	39.5	46.5	68.7	14.5
Airloc SR 50	306602 (550-1100)	306616 (550-2000)	Acetal	Black	51.3	58.5	77.5	18.0

www.itwnexus.com

#### Airloc SR Dual

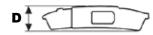
The functional equivalent of the World Side Release Buckle with removal of non-essential surface material to provide a lighter appearance. The Airloc SR Body mates with the World Side Release Latch. The Airloc Side Release buckle features a center support rib for crush resistance and a reduction in overall length. The Dual offers adjustment from both sides of the part.





В







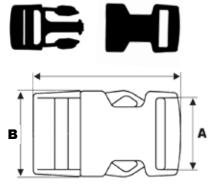
							ons (mi	m)
Description	Latch P/N	Body P/N	Material	Color	A	В	С	D
Airloc SR 20 Dual	<b>304286</b> (520-1100)	306548 (520-2100)	Acetal	Black	20.4	26.0	52.0	9.6
Airloc SR 25 Dual	<b>304456</b> (525-1100)	<b>304531</b> (525-2100)	Acetal	Black	26.0	33.0	60.0	12.0
Airloc SR 40 Dual	<b>304623</b> (540-1100)	<b>306574</b> (540-2100)	Acetal	Black	39.5	46.5	76.5	14.5
Airloc SR 50 Dual	306602 (550-1100)	306618 (550-2100)	Acetal	Black	51.3	58.5	84.0	18.0

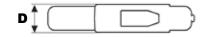
www.itwnexus.com

## **SR 1**

Originally designed and patented by ITW Nexus, the Side Release<sup>TM</sup> buckle has long been the industry standard for side release functionality and design appearance. Center bar wings prevent over-flexure of arms and release under impact loading. The Ladderloc feature provides maximum webbing grip while allowing smooth and easy adjustment.









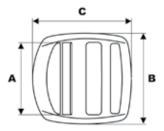
				Di	mensio	ons (mi	m)
Description	P/N	Α	В	С	D		
SR 1	305814 (101-0100)	Acetal	Black	25.0	31.9	70.0	11.7



#### Mach I LL Dual

The Mach I Ladderloc is designed as a complement to the Mach I SR. The top contour parallels the bottom contour, allowing the Mach I LL to seamlessly integrate with the contour of the finished product and offers compatibility with a wide range of end product styles. Additionally the top of the part is slightly wider than the bottom for enhanced operational access while the open tab provides dual function for both an ergonomically correct release and optional lanyard attachment. The Mach I Ladderloc features a dual bar tie-down for traditional attachment, a standard release angle in the 50-55 degree range and is available in 16, 20 and 25 sizes.





Mach LLL 25 Dual



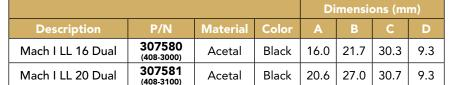
25.9

Black

32.6

36.0

10.4



Acetal

307582

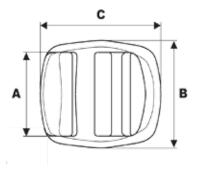
(408 - 3200)



### **Jet LL Dual**

The Jet LL Dual utilizes a Hugger™ Ladderloc tab for comfort during web adjustment and families with the Jet SR series of buckles. The dual bar tie-down allows traditional mounting to the application.







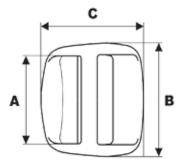


				Dimensions (mm)			
Description	P/N	Material	Color	Α	В	С	D
Jet LL 16 Dual	305983 (154-4216)	Acetal	Black	16.9	24.3	36.4	8.8
Jet LL 20 Dual	303280 (154-4220)	Acetal	Black	20.4	28.0	38.1	8.9
Jet LL 25 Dual	<b>303293</b> (154-4225)	Acetal	Black	25.4	42.4	75.6	14.8

### **Jet LL**

The Jet LL utilizes a Hugger™ Ladderloc tab for comfort during web adjustment and families with the Jet SR series of buckles. Features a single bar tie-down when space is limited.







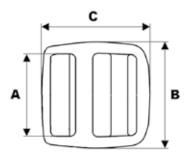


	Di	mensi	ons (m	m)			
Description	P/N	Material	Color	Α	В	С	D
Jet LL 25	<b>303244</b> (154-4025)	Acetal	Black	25.9	33.6	30.5	11.5
Jet LL 40	<b>303256</b> (154-4040)	Acetal	Black	39.0	47.9	32.3	12.3

# **Omega LL Dual**

The Omega LL Dual utilizes a Hugger™ Ladderloc tab for comfort during web adjustment and families with the Omega SR series of buckles. The dual bar tie-down allows traditional mounting to the application.







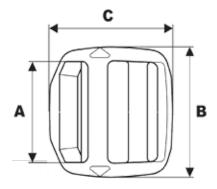


					Dimensions (mm)				
Description	P/N	Material	Color	A	В	С	D		
Omega LL 10 Dual	<b>306497</b> (407-3400)	Acetal	Black	10.7	15.3	22.5	8.8		
Omega LL 16 Dual	<b>306493</b> (407-3000)	Acetal	Black	16.3	21.6	22.5	8.8		
Omega LL 20 Dual	<b>306495</b> (407-3100)	Acetal	Black	20.3	25.9	22.5	8.9		

# **Onyx LL Dual**

The Onyx LL Dual utilizes a Hugger™ Ladderloc tab for comfort during web adjustment and families with the Onyx SR series of buckles. The dual bar tie-down allows traditional mounting to the application.







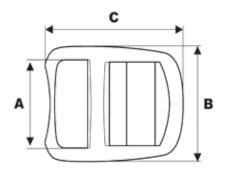


					Dimensions (mm)			
Description	P/N	Material	Color	Α	В	C	D	
Onyx LL 16 Dual	303949 (406-3000)	Acetal	Black	16.5	21.5	23.6	8.8	
Onyx LL 20 Dual	<b>303962</b> (406-3100)	Acetal	Black	20.4	26.4	24.5	8.9	

# **Cyberian LL Dual**

The Cyberian LL Dual utilizes a Hugger™ Ladderloc with Lifter Tabs along the sides that allow easy release while wearing gloves.





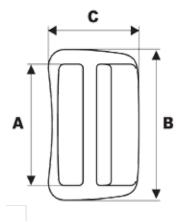




					Dimensions (mm)				
Description	P/N	Material	Color	A	В	С	D		
Cyberian LL 16 Dual	306627 (600-3000)	Acetal	Black	16.0	23.7	34.1	9.1		
Cyberian LL 20 Dual	<b>306632</b> (600-3100)	Acetal	Black	20.4	27.7	34.1	9.1		

# **Cyberian LL**

The Cyberian LL utilizes a Hugger™ Ladderloc with Lifter Tabs along the sides that allows easy release while wearing gloves. Features a single bar tie-down when space is limited.





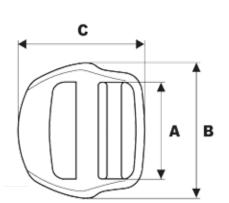




					Dimensions (mm)				
Description	P/N	Material	Color	A	В	С	D		
Cyberian LL 40	<b>303256</b> (154-4040)	Acetal	Black	39.2	49.0	31.6	12.3		

## **Nx Lite LL Dual**

The Nx Lite series combines style and function; engineered for optimum cost/performance in value applications.





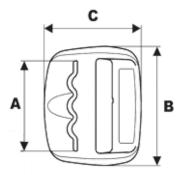




					Dimensions (mm)			
Description	P/N	Material	Color	A	В	С	D	
Nx Lite LL 20 Dual	<b>303494</b> (400-3100)	Acetal	Black	20.4	29.0	31.5	11.2	
Nx Lite LL 25 Dual	303500 (400-3200)	Acetal	Black	25.8	36.2	35.8	12.5	

## **Apex Waveloc LL**

The Apex Waveloc LL is the solution to thin webbing requirements and families with Apex SR series of buckles; patented technology produces a treacherous path to hold web in place when not under tension. Features a single bar tie-down when space is limited. Typically used with .55mm-.65mm webbing.







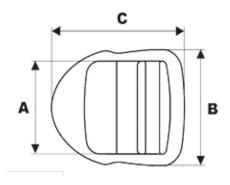


					Dimensions (mm)			
Description	P/N	Material	Color	Α	В	С	D	
Apex Waveloc LL 16	<b>306008</b> (154-5016)	Acetal	Black	16.6	21.2	23.4	8.6	
Apex Waveloc LL 20	<b>306012</b> (154-5020)	Acetal	Black	20.0	26.2	23.4	8.6	

## **Mako LL Dual**

The Mako LL Dual has external styling that affords 180 degrees of finger tab access, resulting in ease of release. The dual bar tie-down allows traditional mounting to the application.









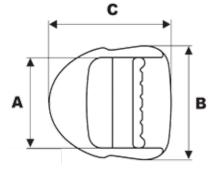
					Dimensions (mm)				
Description	P/N	Material	Color	A	В	С	D		
Mako LL 20 Dual	<b>303200</b> (154-2220)	Acetal	Black	20.5	26.6	35.4	11.5		
Mako LL 25 Dual	<b>303217</b> (154-2225)	Acetal	Black	25.5	32.2	39.5	13.3		

54

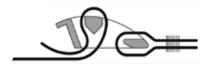
### Mako LL

The Mako LL has external styling that affords 180 degrees of finger tab access, resulting in ease of release. Features a single bar tie-down when space is limited.







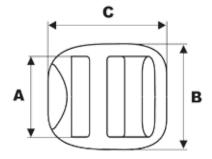


				Dimensions (mm)				
Description	P/N	Material	Color	Α	В	С	D	
Mako LL 20	<b>303172</b> (154-2020)	Acetal	Black	20.0	26.6	34.0	10.0	
Mako LL 25	303190 (154-2025)	Acetal	Black	25.5	32.2	37.7	11.4	

## **Trovato LL Dual**

The Trovato LL is designed to optimize webbing grip while maintaining easy tensioning and gradual release. The finger access crown eases release while the part hugs the webbing.









				Dimensions (mm			
Description	P/N	Material	Color	Α	В	С	D
Trovato LL 75 Dual	303151 (154-0075)	Acetal	Black	19.2	26.1	39.0	8.5
Trovato LL 100 Dual	303227 (154-3100)	Acetal	Black	25.1	32.8	39.8	9.6
Trovato LL 150 Dual	<b>303154</b> (154-0150)	Acetal	Black	38.6	47.4	46.3	9.4

## LineLoc 3 LL

The LineLoc 3 is a ladderloc designed for use with 2.5-3mm cord. **‡**E В D

					Dimensions (mm)				
Description	P/N	Material	Color	Α	В	С	D	Е	
LineLoc 3 LL	<b>306715</b> (654-3000)	Acetal	Black	13.3	19.3	25.0	9.8	3.8	

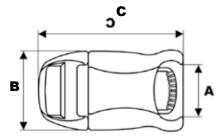


61

#### PBR SR

The PBR series utilizes a push-button for release in direction of load, facilitating one-handed release. The simple and clean aesthetic is ideal for sternum strap applications and the underside webbing attachment allows for reduction in length versus traditional SR buckles.







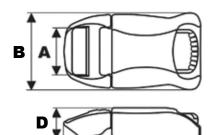


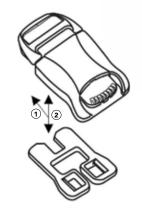
						mensic	ons (mm	1)
Description	Latch P/N	Body P/N	Material	Color	Α	В	С	D
PBR SR 16	304838 (604-1000)	304832 (604-0000)	Acetal	Black	17.0	25.0	46.2	11.0

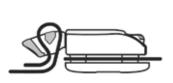
### **PBR SurMount**

The Push Button Release (PBR) SurMount is designed for use with 16mm PBR Latches; the "slide and snap" assembly for back plate attachment accommodates 1.5mm material thickness.







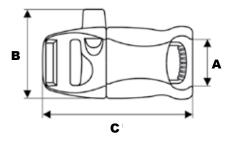


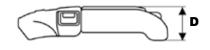
						nensic	ns (mr	n)
Description	Latch P/N	Body - Back Plate P/N	Material	Color	Α	В	С	D
PBR SR 16 SurMount	304841 (604-8000)	<b>307585</b> (604-3100)	Acetal	Black	16.2	24.8	45.9	9.8

### **PBR Whistleloc**

The PBR series utilizes a push-button for release in direction of load, facilitating one-handed release. The simple and clean aesthetic is ideal for sternum strap applications and the underside webbing attachment allows for reduction in length versus traditional SR buckles.







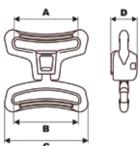


						mensio	ons (mm	1)
Description	Latch P/N	Body P/N	Material	Color	A	В	С	D
PBR SR 16 Whistleloc	304841 (604-8000)	304832 (604-0000)	Acetal	Black	17.0	30.8	51.9	11.0

### **PBR Swivel**

Our latest addition to the PBR Series offers an alternative design with a fresh, simple, and clean aesthetic. Patented "Push Button and Slide" motion provides intuitive user interface for disassembly and no actuation for assembly. The PBR also features ease of use, as much as 50% reduction in length (and associated weight savings) as well as tensile strength increase when compared with traditional plastic snap hooks.

Available sizing: 40mm PBR Swivel Housing with 25mm and 40mm Retainers.



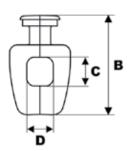


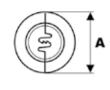
								Dimensions (mm)			
Description	Retainer P/N	Housing 40 P/N	Retainer	in	Material	Color	Α	В	С	D	
PBR Swivel 40	<b>304869</b> (629-0300)	<b>304871</b> (629-1300)	40 mm	1.5	Acetal	Black	38.5	38.5	51.7	15.6	
PBR Swivel 25	<b>304866</b> (629-0200)	<b>304871</b> (629-1300)	25 mm	1	Acetal	Black	38.5	25.9	37.0	15.6	

# **PBR Post Adapter**

The PBR Swivel Post Adapter is a common two-piece part allowing for the attachment of the PBR Swivel to a bag using a traditional D-Ring. Ratchet-assembled from two common parts, the Post Adapter provides seamless integration where none was previously possible. The post portion allows the assembly rotary action while the hollow cylinder allows for bending action about the ring.







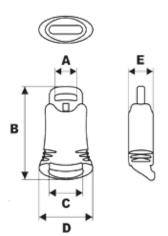



					mensic	ons (mm	1)
Description	P/N	Material	Color	Α	В	С	D
PBR Post Adapter	<b>307586</b> (629-0400)	Acetal	Black	14.3	23.7	6.7	6.8



# **Cyberian CL**

The Cyberian CL brings a paradigm shift in CordLoc operation by introducing "pull to loosen, pull to tighten" technology for tethered CordLoc applications. Pull cord to tighten as normal; pull webbing attached to flared slot to loosen.



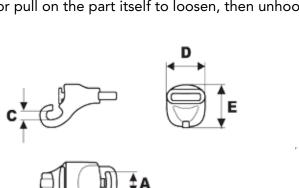




				Dimensions (mm)				
Description	P/N	Material	Color	A	В	С	D	E
Cyberian CL	<b>303368</b> (350-8000)	Acetal, Steel	Black	8.0	30.9	12.0	20.0	8.6
Cyberian CL Small	303427 (350-8200)	Acetal, Steel	Black	6.0	23.8	9.8	16.0	7.4

## **Cyberian SpeedHook**

The Cyberian SpeedHook brings a paradigm shift to tool lashing methodology by extending "pull to loosen, pull to tighten" technology. Designed for 2.8-3.0mm cord, the SpeedHook is contoured to accept the radius of trekking poles or ice ax handles. User loops part around tool and hooks to cord loop and pulls to tighten. To access tools, simply unhook or pull on the part itself to loosen, then unhook.



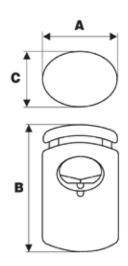




Dimens						nsions	(mm)	
Description	P/N	Material	Color	A	В	С	D	E
Cyberian SpeedHook	303403 (350-8100)	Acetal/Steel	Black	8.0	31.3	3.50	15.7	16.1

# **Ellipse CL**

Originally designed by ITW Nexus, the Ellipse CordLoc features patented hole alignment eliminating the manual closure compression while threading the cord; cord is simply threaded through the pre-aligned holes, and a squeeze unlocks the mechanism and engages the spring to grip the cord.

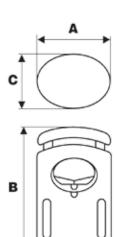




	Dim					(mm)
Description	P/N	Material	Color	A	В	С
Ellipse CL	303308 (350-1001)	Acetal, Steel	Black	14.5	27.0	9.8

#### **Toaster CL**

Originally designed by ITW Nexus, the Toaster CL provides the option for a lanyard tie-down to assist in one-hand adjustment and features patented hole alignment eliminating the manual closure compression while threading the cord; cord is simply threaded through the pre-aligned holes, and a squeeze unlocks the mechanism and engages the spring to grip the cord.

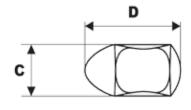


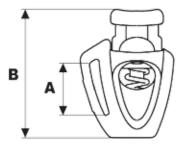


	Dime	nsions	(mm)			
Description	P/N	Material	Color	Α	В	С
Toaster CL	303336 (350-4001)	Acetal, Steel	Black	14.5	27.0	9.8

## **Micro CL**

A miniature CordLoc in an aero shape, the Micro CL is designed for 1.5mm - 2mm cord; the asymmetric tie-down loop accepts up to 6mm web.



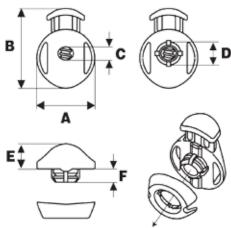




					mensio	ons (m	m)
Description	P/N	Material	Color	A	В	С	D
Micro CL	306044 (350-7000)	Acetal, Steel	Black	7.8	17.5	6.8	13.8

#### **SurMount CL**

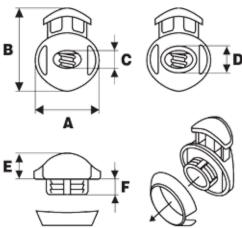
The SurMount CL is a two piece CordLoc designed for tethered CordLoc applications. The SurMount CL is mounted to the fabric with a ratcheting assembly; ratcheting backplate accepts fabric thickness of .35mm-.75mm (material dependent) and the cord hole size is 3.8mm x 5.0mm. The angled finger locators provide ease of release.



	7	<b>B</b> B							
					Di	mensio	ons (mi	m)	
Description	P/N	Material	Color	A	В	С	D	E	F
SurMount CL (with backplate)	<b>303366</b> (350-5000)	Acetal, Steel	Black	18.9	24.3	4.0	8.0	8.1	3.7

#### SurMount CL Dual

The SurMount CL Dual is a two piece CordLoc designed for tethered CordLoc applications. The SurMount CL Dual is mounted to the fabric with a ratcheting assembly; ratcheting backplate accepts fabric thickness of .35mm-1.4mm and the cord hole size is 5.6mm x 10mm. The angled finger locators provide ease of release.

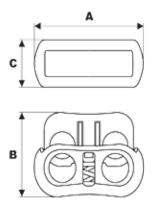






### **Dual CordLoc**

The Dual CordLoc is our latest offering to handle hem, waistband or footwear cord lacing applications. Providing standard holding strength, the Dual CL is contoured for easy finger location for activation.





		Dime	nsions	(mm)		
Description	P/N	Material	Color	Α	В	С
Dual CordLoc	303447 (350-9000)	Acetal, Steel	Black	19.8	13.9	7.9



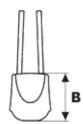
# **Cyberian Sharktooth**

Used with 2.8-3.2mm cord, the Cyberian Sharktooth continues the Cyberian Family styling in a cord end. Its unique shape and wedge locking mechanism create for easy finger location and greater pull strength.

















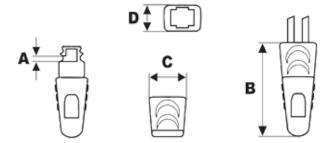


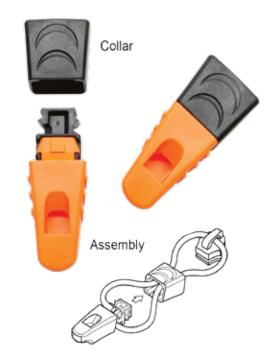
						mensio	ons (m	m)
Description	Latch P/N	Body P/N	Material	Color	A	В	С	D
Cyberian Sharktooth	305738 (864-7007)	305728 (864-7006)	Acetal	Black	1.75	16.0	14.9	11.5

## Whistle CordEnd

The Whistle CordEnd design incorporates a whistle and is designed for use in zipperpull or lanyard cord applications using 550 paracord.



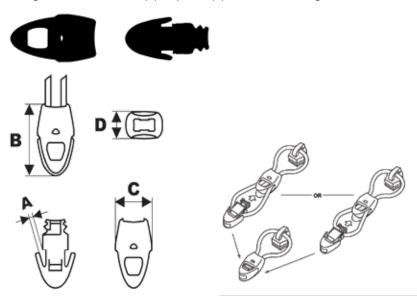




					Di	mensi	ons (m	m)
Description	Latch P/N	Body P/N	Material	Color	Α	В	С	D
Whistle CordEnd	306785 (864-8006)	306788 (864-8008)	Acetal	Black, Orange, Grey	2.3	42.6	18.4	11.5

#### **AeroWave**

The AeroWave zipper pull design incorporates a whistle and is designed for use in zipperpull applications using 3mm cord.

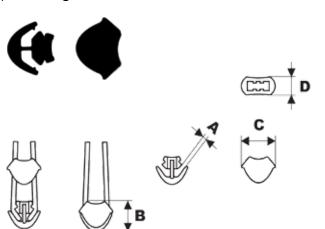




					Di	mensio	ons (m	m)
Description	Latch P/N	Body P/N	Material	Color	Α	В	С	D
Aerowave	306771 (864-6010)	306769 (864-6000)	Acetal	Black, Orange, Grey	2.7	34.0	19.1	12.8

## **Aerohead**

Typically used with 3mm cord, the Aerohead has an enhanced shape and wedge locking mechanism that creates a loop for easy finger location and greater pull strength.





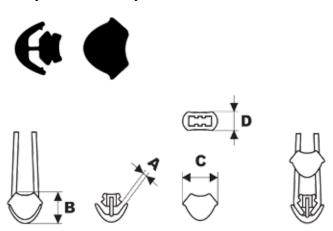




		Di	mensio	ons (mi	m)			
Description	Latch P/N	Body P/N	Material	Color	A	В	С	D
Aerohead	<b>305682</b> (864-4000)	305638 (864-3000)	Acetal	Black	2.7	15.6	19.7	9.4

## **NexGrip Aerohead**

The NexGrip Aerohead is a two shot injection molded part and incorporates a soft touch feel resulting in a comfortable grip for the user. The NexGrip Aerohead body is used in conjunction with the Aerohead latch.









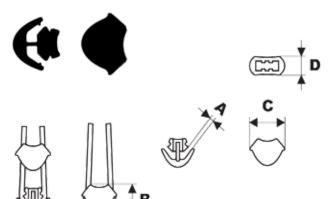
							Dimensions (mm)			
Description	Latch P/N	Body P/N	Material	Color	Α	В	С	D		
NexGrip Aerohead	305682 (864-4000)	303002 (864-5000)	Polypropylene, Elastomeric Resin, Acetal	Black, Grey	2.7	15.6	19.7	9.4		

#### NiteShade Aerohead

The NiteShade Aerohead incorporates glow-in-the-dark technology. The latch portion of the Aerohead, after exposure to either sunlight or artificial light, will glow for up to six hours. The latch's natural color is opaque white and glow-in-the-dark color is green.









					Di	mensi	ons (m	m)
Description	Latch P/N	Body P/N	Material	Color	A	В	С	D
NiteShade Aerohead	<b>305711</b> (864-4000)	<b>305638</b> (864-3000)	Acetal, Polypropylene	Black, Opaque	2.7	15.6	19.7	9.4

### Aerohead 2.0

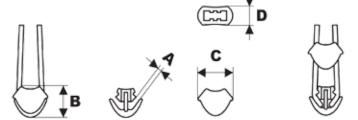
The Aerohead 2.0 offers proven Aerohead mechanics and assembly with a concave grip and accommodates 2.0mm cord.











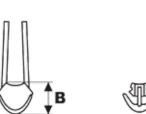
						mensio	ons (m	m)
Description	Latch P/N	Body P/N	Material	Color	Α	В	С	D
Aerohead 2.0	305720 (864-7004)	305728 (864-7006)	Acetal	Black	1.6	11.7	12.3	7.5


## Micro Aerohead

The Micro Aerohead is a smaller version of the Aerohead designed to fit 1.5 - 2mm cord.











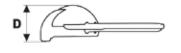


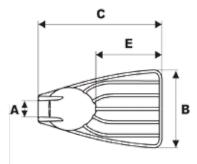


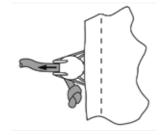
	Di	mensio	ons (m	m)				
Description	Latch P/N	Body P/N	Material	Color	Α	В	С	D
Micro Aerohead	306767 (864-2000)	306765 (864-1000)	Acetal	Black	1.0	10.1	10.9	5.1

### **LineLoc 3 Anchor**

The LineLoc 3 Anchor allows fixation of 3mm cord into a seam using a sewable nylon part which if necessary offers field reparability to replace a worn or damaged cord without seam repair.









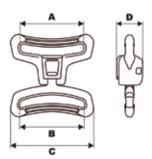
					Dime	nsions	(mm)	
Description	P/N	Material	Color	Α	В	С	D	Е
LineLoc3 Anchor	<b>306713</b> (654-2010)	Nylon 6/6	Black	3.8	18.6	32.8	9.8	17.0



#### **PBR Swivel**

Our latest addition to the PBR Series offers an alternative design with a fresh, simple, and clean aesthetic. Patented "Push Button and Slide" motion provides intuitive user interface for disassembly and no actuation for assembly. The PBR also features ease of use, as much as 50% reduction in length (and associated weight savings) as well as tensile strength increase when compared with traditional plastic snap hooks.

Available sizing: 40mm PBR Swivel Housing with 25mm and 40mm Retainers.

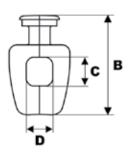


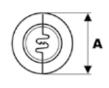
								Dimensions (mm)			
Description	Retainer P/N	Housing 40 P/N	Retainer	in	Material	Color	Α	В	С	D	
PBR Swivel 40	<b>304869</b> (629-0300)	<b>304871</b> (629-1300)	40 mm	1.5	Acetal	Black	38.5	38.5	51.7	15.6	
PBR Swivel 25	<b>304866</b> (629-0200)	<b>304871</b> (629-1300)	25 mm	1	Acetal	Black	38.5	25.9	37.0	15.6	

## **PBR Post Adapter**

The PBR Swivel Post Adapter is a common two-piece part allowing for the attachment of the PBR Swivel to a bag using a traditional D-Ring. Ratchet-assembled from two common parts, the Post Adapter provides seamless integration where none was previously possible. The post portion allows the assembly rotary action while the hollow cylinder allows for bending action about the ring.





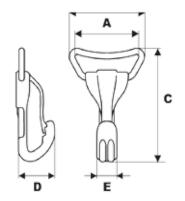




	Di	mensio	ons (mm	1)			
Description	P/N	Material	Color	A	В	С	D
PBR Post Adapter	307586 (629-0400)	Acetal	Black	14.3	23.7	6.7	6.8

#### **StructSure Hook**

The StructSure Hook features the strength of metal, the light weight of thermoplastic and incorporates an interlocking tongue to resist release during side stress applications. The StructSure "family" look is completed when used in conjunction with the StructSure D-Ring and Aerohead.

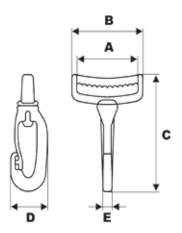




					Dime	nsions	(mm)	
Description	P/N	Material	Color	A	В	С	D	Е
StructSure Hook 25	304864 304865 (625-0000)	Nylon 6/6, Steel	Black/Black; Black/Pewter	29.3	36.6	60.5	22.1	12.1
StructSure Hook 40	304896 304897 (640-0000)	Nylon 6/6, Steel	Black/Black; Black/Pewter	37.8	44.8	62.4	22.1	12.1

# **Interlocking Swivelhook**

The Swivelhook was designed with arched web bars to distribute stress evenly along the span of the entire bar with ribs to prevent webbing from bunching. With a smooth rotary movement, the Swivelhook allows straps to remain tangle free.



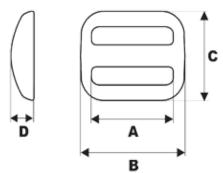


					Dime	nsions	(mm)	
Description	P/N	Material	Color	Α	В	С	D	Е
Interlocking Swivelhook 25	<b>305891</b> (129-2100)	Acetal, Nylon 6/6	Black	25.9	32.2	63.7	23.4	6.2
Interlocking Swivelhook 40	<b>305899</b> (129-2150)	Acetal, Nylon 6/6	Black	38.3	44.7	66.4	23.4	6.2



# Mako TG

The Mako Tri-Glide is a re-styled and updated version of the standard Tri-Glide

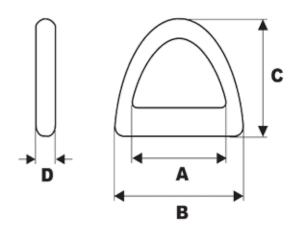




				Di	Dimensions (mm)			
Description	P/N	Material	Color	A	В	С	D	
Mako TG 20	<b>305819</b> (105-2020)	Acetal	Black	20.3	27.9	20.8	5.8	
Mako TG 25	<b>305846</b> (105-2025)	Acetal	Black	25.8	33.3	20.8	5.9	
Mako TG 40	<b>303084</b> (105-2040)	Acetal	Black	38.9	48.9	34.0	8.2	
Mako TG 50	303097 (105-2050)	Acetal	Black	51.6	61.6	34.5	8.2	

# Mako DR

The Mako D-Ring is a re-styled and updated version of the standard D-Ring.

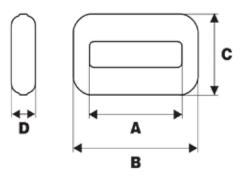




				Di	Dimensions (mm)			
Description	P/N	Material	Color	Α	В	С	D	
Mako DR 20	<b>303100</b> (110-2020)	Acetal	Black	20.3	29.7	27.0	5.3	
Mako DR 25	303104 (110-2025)	Acetal	Black	25.4	34.2	29.3	5.6	

# **Mako LP**

The Mako Looploc is a re-styled and updated version of the standard Looploc.



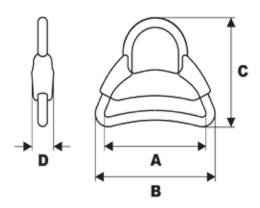


					mensi	ons (m	m)
Description	P/N	Material	Color	Α	В	С	D
Mako LP 20	<b>305876</b> (111-2020)	Acetal	Black	20.3	27.2	23.7	7.1
Mako LP 25	<b>305881</b> (111-2025)	Acetal	Black	26.0	32.4	25.6	7.1

### **StructSure DR**

The StructSure D-Ring features the strength of metal and the light weight of thermoplastic. The StructSure family look is completed when used in conjunction with the StructSure Hook and Aerohead.

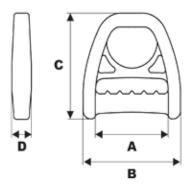




					imensions (mm)		
Description	P/N	Material	Color	A	В	С	D
StructSure DR 40	303303 303302 (240-0000)	Acetal, Steel	Black/Pewter, Black/Black	38.1	45.0	38.1	8.5

#### **World DR**

The World D-Ring (WDR) incorporates a double bar to inhibit the webbing from bunching and keeps the WDR in stable position within the webbing loop. Arched web bars distribute stress evenly along the span of the entire bar, and with ribs prevent webbing from bunching.



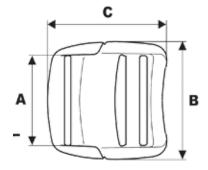


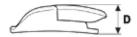
				Di	mensi	nensions (mm)			
Description	P/N	Material	Color	Α	В	С	D		
World DR 25	305910 (140-0025)	Acetal	Black	25.4	32.1	25.7	5.4		
World DR 40	<b>305912</b> (140-0040)	Acetal	Black	37.8	46.2	28.7	6.1		
World DR 50	<b>305913</b> (140-0050)	Acetal	Black	50.2	58.4	30.7	6.1		



## **Cyberian Cam**

The Cyberian Cam offers classic cam mechanics with the WebTorque™ slotted door for controlled web adjustment and prevention of web-run when the door is opened. Cyberian lifter tabs along the sides are also provided as adjustment options for ease of use with gloved hands. Two web slots in the contoured base offer threading options (shown) and stabilizer tab at tie-down helps ease of release.











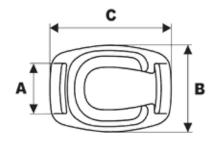
					Dimensions (mm)				
Description	P/N	Material	Color	A	В	С	D		
Cyberian Cam 40	<b>305805</b> (100-0940)	Acetal, Nylon 6/6	Black	38.8	51.3	55.5	16.4		
Cyberian Cam 50	<b>305808</b> (100-0950)	Acetal, Nylon 6/6	Black	51.0	67.4	75.0	20.0		
Cyberian Cam 50 (Thick Web)	<b>305809</b> (100-1950)	Acetal, Nylon 6/6	Black	51.0	67.4	75.0	20.0		

# Accessories



# Mako Clip

The Mako Clip offers a unique and versatile attachment product for keys or other items. Designed for one hand operation, the Mako Clip can be attached to webbing for tethered applications or anchored using both web loops.











					Dim	ension	s (mm	)
Description	P/N	Material	Color	Α	В	С	D	E
Mako Clip	305630 (829-2000)	Acetal	Black	14.0	23.9	36.9	9.2	4.3 Dia.

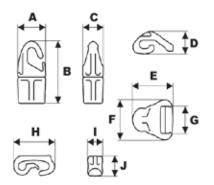
## **Shock Cord Management System**

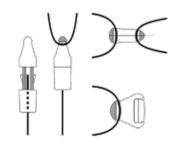
The Shock Cord Management System allows versatility in your shock cord lashing system. The PackHook, ClipHook and EndHook give the user the option of attaching and detaching the cord frame from multiple locations and easily accommodates the shape and size of the carried object.







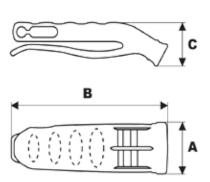




				Dimensions (mm)									
Description	P/N	Material	Color	Α	В	С	D	E	F	G	Н	ı	J
PackHook	<b>304844</b> (606-0125)	Acetal	Black				13.1	18.7	19.3	13.0			
ClipHook	<b>306668</b> (606-1125)	Acetal	Black								21.2	8.1	9.4
EndHook	<b>306679</b> (606-2125)	Acetal	Black	14.3	30.2	10.5							

#### **Aqua Marine Whistle**

The Aqua Marine Whistle is a redesign of our original Marine Whistle, incorporating enhanced ergonomics. It is also non-corrosive, dual-toned and able to float in water; it features a retainer clip, which offers easy attachment to a belt or pack. The patented whistle may be used either with a lanyard or clipped directly onto the application. Average decibel level of 106 dB(A).



				Dime	nsions	(mm)
Description	P/N	Material	Color	Α	В	С
Aqua Marine Whistle	303000 (609-1000)	Polypropylene	Orange, Black	21.8	72.5	18.9





**Acetal** – a crystalline thermoplastic polymer material. Acetal characteristically has excellent tensile strength, stiffness, surface hardness and chemical resistance. Acetal has excellent flexural memory and property retention when subjected to repeated loading. The normal short-term use temperature range is -40°F to +270°F (-40°C to +132°C). Acetal is recommended for high performance applications. Physical properties remain consistent across a wide range of temperature, relative humidity, and weather conditions.

**Nylon 6/6** – a thermoplastic polyamide resin. This material maintains good tensile strength, chemical resistance, stiffness and flexural memory. Nylon is excellent in high temperature applications. The normal short-term use temperature range is -40°F to +390°F (-40°C to +199°C). Nylon is however, a hydroscopic resin, therefore, physical properties will vary as the relative humidity changes. When dry, tensile strength is higher and impact is lower. When wet, tensile strength is lower and impact strength is higher.

**Supertough Nylon** – an impact modified crystalline thermoplastic polyamide resin. The defining Supertough Nylon characteristic is superior resistance to repeated impact loads. This material maintains good tensile strength, chemical resistance, stiffness and flexural memory. Nylon is excellent in high temperature applications. The normal short-term use temperature range is –40°F to +390°F (-40°C to +199°C). Nylon is, however, a hydroscopic resin. Therefore, physical properties will vary as the relative humidity changes. When dry, tensile strength is higher and impact is lower. When wet, tensile strength is low and impact strength is very high. Supertough is recommended for specific products or applications where extreme impact resistance is needed.

The information provided on this page is to be used as a preliminary guideline when considering what materials to use in specific applications. This is not guaranteed performance data, since the information provided is general to the raw materials and therefore may vary by product, design or specific loading application. It is the customer's responsibility to determine the suitability of our products in a particular application. Please contact ITW Nexus if you require any additional information.

**Elastomeric Resin** – a thermoplastic material. It is a flexible plastic that bridges the gap between rubbery elastomers and rigid plastics. In general, it exhibits good low temperature flexibility, good toughness, chemical resistance and excellent abrasion resistance. Normal short-term use temperature range is  $0^{\circ}$ F to  $+293^{\circ}$ F (- $+145^{\circ}$ C). Material properties will change drastically outside of this range. This temperature range is material-based and individual parts may perform differently.

The information provided on this page is to be used as a preliminary guideline when considering what materials to use in specific applications. This is not guaranteed performance data, since the information provided is general to the raw materials and therefore may vary by product, design or specific loading application. It is the customer's responsibility to determine the suitability of our products in a particular application. Please contact ITW Nexus if you require any additional information.

Aerohead Family	
Aerohead82	
Aerohead 2.085	
Micro Aerohead86	
NexGrip Aerohead83	
NiteShade Aerohead84	
Airloc Family	
Airloc SR	
Airloc SR Dual41	
Apex Family	
Apex SR31	
Apex SR Dual32	
Apex SR Waveloc Dual35	
Apex SR Waveloc Latch34	
Apex SR Winch33	
Apex Waveloc LL53	
•	
Cyberian Family	
Cyberian Cam105	
Cyberian CL69	
Cyberian LL51	
Cyberian LL Dual50	
Cyberian Sharktooth79	
Cyberian SpeedHook70	
Cyberian II SR25	
Cyberian II SR Dual26	
Cyberian II SR LatchCam27	
Cyberian II SR Loop28	
Cyberian LT Family	
Cyberian LT SR21 Cyberian LT SR Dual22	
Cyberian LT CD Latab Carra	
Cyberian LT SR LatchCam24	
Cyberian LT SurMount23	
Jet Family	
Jet LL47	
Jet LL Dual46	
Jet SR7	
Jet SR Dual8	

Jet SR LatchCam
LineLoc 3 Family         LineLoc 3 Anchor
Mach Family         Mach I SR Single
Mako Family         Mako Clip
Nx Lite Family           Nx Lite LL Dual         52           Nx Lite SR         29           Nx Lite SR Dual         30
Omega Family         15           Omega SR Dual         16           Omega LL Dual         48
Onyx Family         49           Onyx SR

PBR Family	
PBR SR	61
PBR SurMount	62
PBR Whistleloc	63
PBR Swivel	.64,91
PBR Post Adapter	.65,92
SR1 Family SR1	42
StructSure Family	
StructSure DR	
StructSure Hook	93
SurMount Family	
Jet SR SurMount	10
SurMount CL	
SurMount CL Dual	75
Trovato Family	
Trovato LL Dual	56
World Family	
World DR	101
World SR	
World SR Dual	
World SR LineLoc 3	39
World SR Whistleloc	
Miscellaneous	
AeroWave	81
Aqua Marine Whistle	
Dual Cordloc	
Ellipse CL	
Interlocking Swivelhook	
Micro CL	
Shock Cord Management System	
Toaster CL	
Whistle CordEnd	



ITW Shanghai Plastic & Metal Co., Ltd.
Nexus Global-China Buckle Business Unit
NO. 201 YuanDian Road
Shanghai, China 201108
T: +86 (0)21 2350 3200

www.itwnexus.com

For an ITW Nexus representative nearest you, please visit www.itwnexus.com.

